



APPROVED FOR OPERATION IN:

RICO Model # HSD-EX-AC-60



Sit-Down, Counterbalanced Explosion Proof Forklift



For more information, or to find your nearest Yale® dealer, go to:

www.Yale.com



Since 1984 RICO Manufacturing has been designing and manufacturing specialized lift trucks for the most rigorous and demanding industries around the globe.



RICO's hazardous products division continues to be the leading manufacturer of Explosion Proof equipment and forklifts in the United States.


RICO's standard for excellence in design, manufacturing and installation results in the best EX-rated lift trucks on the market today. All of our explosion-proof lift trucks are designed around operator visibility, friendly maintenance and outstanding parts/service support.



98%
WORK PERFORMED
IN-HOUSE



SAFETY FEATURES





Safety is a critical focus for every successful organization – forklift safety starts with RICO.



STATIC CONDUCTIVE STEER TIRES

Prevent sparks, helping to provide a working environment with reduced peril and hazardous conditions.



PROTECTED SURFACES

Exposed components on the perimeter of the truck, including forks, are protected with brass and aluminum alloys eliminating the possibility of mechanical sparking.



RIGOROUS TESTING

Built to UL583 specifications, and approved by FM Global, a Nationally Recognized Testing Laboratory.



OUTSTANDING VISIBILITY

Excellent visibility helps increase operator awareness.



LIGHTING


Additional packages for LED work lights, blue pedestrian light and LED strobe light are available.



Choose RICO for exceptional performance and explosion proof features.

DRIVE, PUMP AND ELECTRICAL ENCLOSURES

House only electrical components and are approved to be included on EX-rated lift trucks. All RICO enclosures have been tested for approval in an EX-rated environment by FM Global.





FLEXIBLE CONDUIT (FC) CABLES house regular cabling, which is sealed to ensure safe use in an EX-rated environment. The FC Cable provides flexibility and space saving.

FEATURES & BENEFITS



RICO Model # HSD-EX-AC-60



EASE OF MAINTENANCE

Easy access enclosure design.



REDUCED COSTS

Battery box eliminates the need for an EX battery.



INVENTORY CONTROL

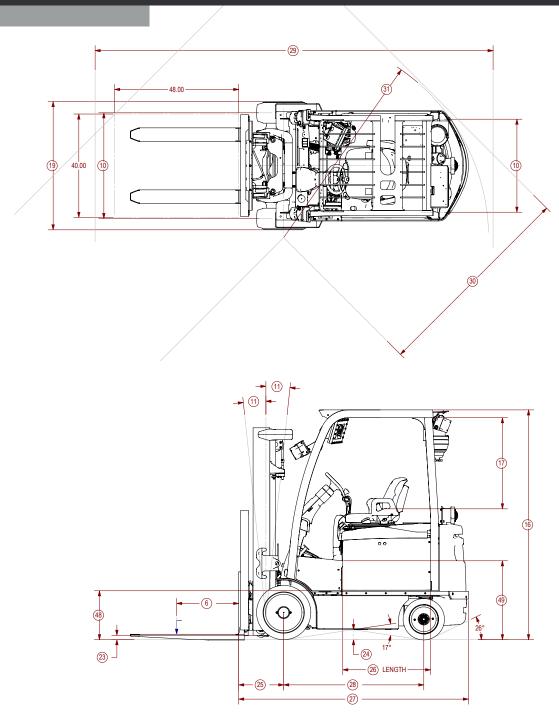
Industry standard components for local servicing dealer sourcing.



APPROVED FOR OPERATION IN:

- Class 1, Division 1 & 2, Group D
- Class 2, Division 1 & 2, Group G
- Hazardous Environment

SPECIFICATIONS



G	NERAL								
1					DICO.				
1	Manufacturer				RICO				
2	Model Design				HSD-EX-AC-60				
3	Power				Electric				
4	Operation				Sit				
5	Rated Capacity			lb (kg)	6,000 (2,722)				
6	Load Center			in (mm)	24 (610)				
TIRES									
7	Tire Type – Cushion, Solid, Pneumatic, etc.		Drive/Steer		Cushion / Cushion				
8	Tire Size		Drive/Steer	In	21 x 8 x 15 / 16 x 6 x 10.5				
9	Wheels – Number	X-Driven	Drive/Steer		2X / 2				
10	Tread	¢ Tires	Std Dr / Wide Dr / Steer	in (mm)	35.6 / 40.9 / 36 (905 / 1,039 / 915)				

RICO Model # HSD-EX-AC-60



DI	MENSIONS													
	Mast Tilt					9	Std Opt Opt		d	egrees		5F/5	5B 10F / 5B ((5F / 4B)
12	Mast-Lowered Height						Std Mast			n (mm)			83 (2,085	
	Free Lift – Top of Fork		Std 2 Stg L	imited Free	Lift Mast		n (mm)			(140)			, , , , ,	,
	Opt 2 Stg Full Free Lift Mast with/w									n (mm)		3.	3/56 (855 / 1	1,440)
15	Lift Height-Top of Fork		Std 2 Stg L	imited Free	Lift Mast				iı	n (mm)			118 (3,00	9)
	Mast – Extended Height		Std Mast w						iı	n (mm)		167	/144 (4,235	/ 3,655)
	Overhead Guard Height		Std/Drive in Plate			at			iı	n (mm)			88.5 / 86.5 / 248 / 2,197	
18	SIP to Bottom Std OHG		Susp at Mi	id-Point Std / Susp / Swivel				in (mm)			38.3 / 37.4 / 37.3 (975 / 95 / 948)			
19	Overall width		Standard Ti	read / Wide	e Tread				iı	n (mm)		43.6	/48.9 (1,108	3 / 1,242)
20	Forks		Thickness >	Width x L	ength				iı	n (mm)		2 x 4.9	x 42 (50 x 1	25 x 1,067)
21	Standard Carriage Width					(Class II		in (mm)			38.5 (977)		
22	Floor to Battery Compartment								iı	n (mm)			17.2 (436	5)
23	7 1		Lowest Point					in (mm)			3.6/3.3 (91 / 85)			
24	Ground Clearance		Center of Truck					iı	n (mm)		3.7/3.6 (94 / 92)			
25	Load Distance	Center of Wheel to Face of Forks			S		in (mm)				15.8 (402)			
26	Battery Compartment		Height						iı	n (mm)			20.75 (527.	.05)
			Width						iı	n (mm)			29.19 (741.	.43)
						1	Nominal			SIZE			33*	
			Length			A	Actual		iı	n (mm)			32.52 (82	6)
27	Length to Face of Forks		Chassis Ler	ngth					iı	n (mm)			87.3 (2,21	8)
28	Wheelbase								iı	n (mm)			54.2 (1,37	'7)
29	Right Angle Stack							iı	n (mm)			140.0 (3,5	55)	
30	Equal Aisle 9		90° Intersecting Angle				in	in (mm)			75.0 (1,904)			
31	Outside Turning Radius								iı	n (mm)			76.1 (1,93	34)
WE	EIGHT													
32	Truck Weight		Without Ba	attery		1	VL			b (kg)			945 (4,28	9)
33			Static w / Max. Wt. Battery		1	NL / RL		lb (kg)			4,700 / 15,093 (2,132 / 6,846)			
34	Axle Loading – Steer		Static w / N	Лах. Wt. Ba	attery	1	NL / RL			b (kg)		6570	/ 2,177 (2,9	80 / 987)
PE	RFORMANCE													
35	Travel Speed	Ì				1	NL/RL		mpl	n (km / h)		7.0	2 / 7.02(11.3	3 / 11.3)
	Lift Speed		3 Stg FFL N	/last		1	NL/RL			n (m / sec)	3	36 / 36 (.18 /	/ .18)
37	Lower Speed		3 Stg FFL N			1	NL/RL		ft/mi	n (m / sec)	7	9 / 104 (0.4	/ .53)
38	·		5 Minute Rating		1	Max Grade		%			19			
			60 Minute	Rating		1	Max Grade			%			6	
39	Brake		Method of Control		9	Service / Parking					Hydraulic / Mechanical			
			Method of	Operation		9	Service / Parki	ng					Foot / Foo	ot
EU	ECTRIC			_										
_	Battery								,	Type VOLTS			Lead Aci	d
/11	Traction Motor		60 Minute Rating						hp (kW)			24.7 (18.4)		
42	Pump Motor 15% Rating								hp (kW)				16.6 (12.4)	
				s trol Metho	d					P (100)			AC / Transis	•
44	Pump Motor Type / Con												AC / Transis	
	Number of Speeds		Traction/Pump									Ir	nfinitely Vari	
	·		Traction/r c	mip				_					nfinitely Var	
	HER									/ `			407/15	-\
	Step Height								in (mm)				18.7 (475	
	Floor Height		Lowest Point						in (mm)			30.4 (772)		
	Attachment Relief Pressure			A 4th Eunstian			psi (bar)			2250 (155)				
	Auxiliary Oil Flow 3rd and 4th								gal/min (l / min)			11 (40)		
_	Sound Level		Measured			(dB (A)			60				
BA	TTERY AND COMPART			CATIO	NS.									
	Battery Compartment Di	imensions							nsions ar	d Specif				
	Width Len		Height	"X"			"Y"	"Z"	Volts	No. of Cells	Ma Capa	city 6	We	ight
	Compartment Type			Min Max		Min	Max	Max	<	cens	Hour	Rate	Min	Max
in (mn			i) in (r		in (mn	nm)				amp hr (kwh)		lb ((kg)	
V	/ertical Removal (Battery 29.19		20.75	28.75	29	32.13	-	20	26	10	C7F /	22.6	1,710	1,890
	Rollers) (741.43	3) (826)	(527.05)	(703.25)	(736.6)	(816.1) (822.45)	(508)	36	18	675 (25.0)	(776))	(857)

SERVICES & SUPPORT

At RICO, we know that once a lift truck ships, the real work is just beginning!



RICO products are fully supported throughout their service life by a team of dedicated experts who are true business partners.



RICO offers EX compliance evaluations and services on all RICO manufactured trucks.

On-site evaluations can be performed by RICO or one of our factory-trained authorized servicing dealers.



RICO provides our customers with the education and tools to evaluate and assess EX trucks in the field to determine whether they are still within compliance.

ROI

Extend the return on investment of your vehicle and ensure the safety of your team and your facility — schedule an EX compliance evaluation or EX training today.





Join the Conversation














RICO Manufacturing, Inc.

691 West Liberty Street Medina, OH 44256 330.723.4050 www.RICOequipment.com



www.Yale.com

